

SEN:200

Switch Accessories 2025

 $\underbrace{}$ 

- /- Qa

 $\sim$ 

### Switch Accessories


- 3 Bundles
- 5 Watersport & Fun Bundles
- 6 LinQ Accessory Positions
- 7 LinQ, Storage and Bags
- 13 Fishing Accessories
- 13 Audio, Electronics & Electricals
- 16 Flooring Accessories
- 16 Furniture & Seating
- 18 Watersport Accessories
- 19 Docking & Anchoring
- 20 Boating Essentials
- 21 Covers

#### Sea-Doo Accessories limited warranty\*

#### 1-Year on BRP Accessories

\*Purchased at an authorized BRP dealership/distributor or on a BRP-authorized online store. Unless otherwise stipulated or required by law. Other exclusions may apply. See complete limited warranty or contact your authorized Sea-Doo dealer. This limited warranty does not apply to factory-installed accessories.

#### Bundles ≲



	SKU	NAME	PAGE
	295100330	Safety Equipment Kit	р. 45
न	295100825	Mooring Rope	p. 44
Essential	295101192	Paddle	р. 45
e se	295100631	Registration Kit	р. 45
ш	295100821	Anchor Kit	p. 44
	278003401	RF Programmable D.E.S.S.™ Key	р. 45
			Total

	SKU	NAME	PAGE
	295101277	LinQ Lite Fender Kit	p. 44
Docking	295101083	Front Docking Lights	p. 44
	295101327	Rear Underwater Lights	p. 44
Å	295100778	Speed Tie	p. 44
	295101197	Modular Step	p. 31
			Total

	SKU	NAME	PAGE
railering	295101136	Bimini Top Sleeve	р. 34
<u>e</u>	295101081	Mooring and Trailering Cover	p. 46
La.	295100782	Front Trailering Cover	p. 46
			Total

Note that some accessories may come standard on some models, that compatibility could change depending on the vehicle and part numbers may vary depending on models.



	SKU	NAME	PAGE
	295100985	LinQ Lite 2.6 US Gal (10 L) Console Bag	p. 29
	295101193	Driver Seat Storage	p. 29
	295101247	LinQ 8.5 US Gal (32 L) Insulated Tote Bag	p. 28
	295100977	LinQ Lite Multi Holder	p. 32
	295101079	LinQ Lite Stemware Holder	р. 29
Cargo	295101089	LinQ Lite 8.5 US Gal (32 L) Ventilated Bag	р. 30
Cal	715009406	LinQ Lite Cup Holder	p. 29
	715009276	LinQ 11.4 US Gal (43 L) Cooler	p. 28
	295101276	LinQ Lite Holder for Rail	p. 32
	715006830	LinQ 7.8 US Gal (30 L) Modular Cargo Box	р. 30
	715007822	LinQ 5 US Gal (20 L) Fuel Caddy	р. 31
	295100931	LinQ Vertical Support	p. 31
			Total

Note that some accessories may come standard on some models, that compatibility could change depending on the vehicle and part numbers may vary depending on models.



	SKU	NAME	PAGE
	295100971	Wake and Ski Pylon	p. 42
Watersport	295100932	Wakeboard Holder	p. 42
ds.	295100777	Rearview Mirror	p. 42
ter	295101286	Swim Platform	p. 43
8 8	295101050	Quick Attach Inflatable Holder	p. 43
	295100662	Shock Tube	р. 43
			Total

	SKU	NAME	PAGE
to	295100962	Double Bimini Top	p. 34
mfo	295101339	Deck Mat	p. 40
Con	295101048	Light Pole Extension	р. 34
			Total



	SKU	NAME	PAGE
.0	295101213	Two JL Audio System Tables	р. 36
udio	295101215	JL Audio Harness Adaptor	р. 36
4	295101214	Fourth JL Audio System Table	р. 36
			Total

Note that some accessories may come standard on some models, that compatibility could change depending on the vehicle and part numbers may vary depending on models.



	SKU	NAME	PAGE
	295101154	LinQ Lite Multipurpose Bag	р. 33
	715007112	LinQ 5.2 US Gal (20 L) Modular Cargo Box	р. 30
	295101324	Quick-Access Rod Storage	р. 33
	295101308	Rail Rod Holder with LinQ Lite	р. 33
ວ	295101304	Quick-Attach 18 US Gal (68 L) Cooler	p. 28
Fishinç	295101344	Livewell Conversion Kit for Quick-Attach 18 US Gal (68 L) Cooler	p. 28
is is	295101305	Livewell Conversion Kit for Switch	p. 29
	295101306	Quick-Attach Fishing Pedestal Seat	р. 33
	295101242	Garmin <sup>†</sup> ECHOMAPTM UHD2 72sv GPS	р. 37
	295100972	Fish Finder and Depth Finder Garmin <sup>†</sup> GT15M-IH Transducer	p. 37
	295101349	Battery Charger/Maintainer	р. 39
	295101350	Double Group 27 Battery Conversion Kit	р. 38
			Total

\*Overseas model shown. Certain features and accessories may not be available in your region.

# LinQ Accessory Positions

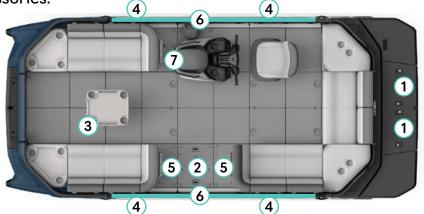


#### Fast, easy and secure.

A BRP exclusive, LinQ is a toolless system for near-instant installation of accessories.

- No tools needed: quickly install and remove accessories by hand
- Stylish, fully integrated solution to your cargo needs
- Sturdy mounting system that holds up even in bumpy conditions

There are so many different ways to customize the layout of your Switch to make it your own. Here's how you can use multiple LinQ accessories together to create the perfect ride.

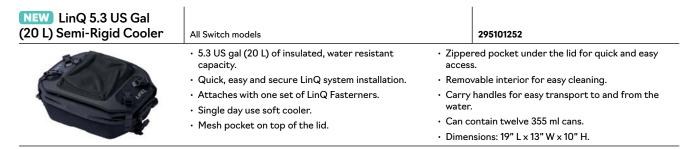


Note that some accessories may come standard on some models, that compatibility could change depending on the vehicle and part numbers may vary depending on models. Prices don't include installation requirements.

#### LINQ ACCESSORY

SKU	NAME	POSITION 1	POSITION 2	POSITION 3	POSITION 4	POSITION 5	POSITION 6	POSITION 7
295101252	LinQ 5.3 US Gal (20 L) Semi-Rigid Cooler	yes	yes	no	no	no	no	no
295101247	LinQ 8.5 US Gal (32 L) Insulated Tote Bag	yes	yes	no	no	no	no	no
295100698	LinQ 4.2 US Gal (16 L) Cooler	yes	yes	no	no	no	no	no
715009276	LinQ 11.4 US Gal (43 L) Cooler	yes	yes	no	no	no	no	no
715009406	LinQ Lite Cup Holder	no	no	yes	no	yes May require LinQ Lite Holder for Corner Backrest (295101044)	<b>yes</b> Requires LinQ Lite Holder for Rail (295101276)	yes Requires LinQ Lite Multi Holder (295100977)
295101079	LinQ Lite Stemware Holder	no	no	yes	no	yes May require LinQ Lite Holder for Corner Backrest (295101044)	yes Requires LinQ Lite Holder for Rail (295101276)	yes Requires LinQ Lite Multi Holder (295100977)
295100985	LinQ Lite Console Bag	no	no	yes	no	yes May require LinQ Lite Holder for Corner Backrest (295101044)	yes Requires LinQ Lite Holder for Rail (295101276)	yes Requires LinQ Lite Multi Holder (295100977)
295100986	LinQ Lite 7.8 US Gal (30 L) Canvas Bag	no	no	yes	no	yes May require LinQ Lite Holder for Corner Backrest (295101044)	yes Requires LinQ Lite Holder for Rail (295101276)	no
295101089	LinQ Lite 8.5 US Gal (32 L) Ventilated Bag	no	no	yes	no	yes May require LinQ Lite Holder for Corner Backrest (295101044)	yes Requires LinQ Lite Holder for Rail (295101276)	no
715008110	LinQ 10.6 US Gal (40 L) Roll-Top Bag	yes	yes	no	yes Requires LinQ Vertical Support (295100931)	no	no	no
715005494	LinQ 2.6 US Gal (10 L) Modular Cargo Box	yes	yes	no	no	no	no	no
715007112	LinQ 5.2 US Gal (20 L) Modular Cargo Box	yes	yes	no	no	no	no	no
715006830	LinQ 7.8 US Gal (30 L) Modular Cargo Box	yes	yes	no	no	no	no	no
295100950	LinQ 3.8 US Gal (14.5 L) Stackable Fuel Caddy	yes	no	no	yes Requires LinQ Vertical Support (295100931)	no	no	no
715007822	LinQ 5 US Gal (20 L) Fuel Caddy	yes	no	no	yes Requires LinQ Vertical Support (295100931)	no	no	no
295100931	LinQ Vertical Support	no	no	no	yes	no	no	no
295101154	LinQ Lite Multipurpose Bag	no	no	no	no	yes May require LinQ Lite Holder for Corner Backrest (295101044)	yes Requires LinQ Lite Holder for Rail (295101276)	no
295101308	Rail Rod Holder with LinQ Lite	no	no	no	no	no	yes	no
295101277	LinQ Lite Fenders Kit	no	no	no	no	no	yes	no

### LinQ, Storage and Bags



NEW LinQ 8.5 US Gal (32 L) Insulated Tote Bag	All Switch models		295101247
	<ul> <li>8.5 US gal (32 L) of thermal insulated, soft-sided storage.</li> <li>Quick, easy and secure LinQ system installation.</li> <li>Attaches with one set of LinQ fasteners.</li> <li>Single day use soft cooler.</li> <li>Water resistant construction.</li> <li>Robust outer material for durability with a modern look.</li> </ul>	<ul> <li>easy t</li> <li>Featu adjust towel</li> <li>Collap sides.</li> <li>Can c</li> </ul>	handles and removable shoulder strap for ransport to and from the water. ring inside pockets, zipped pockets and cable carry straps on each side to store a bosible if not fully packed with straps on both ontain eighteen 355 ml cans. nsions: 15.5" L x 8" W x 18.5" H.
LinQ 4.2 US Gal (16 L) Cooler	All Switch models		295100698
	<ul> <li>Secure, easily installed LinQ-mounted cooler.</li> <li>Rotomolded construction for exceptional rigidity and durability.</li> <li>Sealed lid for airtight, weather tight closure.</li> <li>Heavy-duty T-handle latches resistant to marine environments.</li> </ul>	applic • Can c • Keeps • Exteri • Interio	ized hardware suited for saltwater sations. ontain twenty 355 ml cans. s ice cold for three days. ior dimensions: 13" L x 20" W x 10" H. or dimensions: 9" L x 17" W x 7" H. nnot be mounted on the LinQ Stackable Fuel Caddy.
LinQ 11.4 US Gal (43 L) Cooler	All Switch models		715009276
	<ul> <li>LinQ-mounted for fast, easy and secure storage.</li> <li>Versatile LinQ 16" configuration fits many vehicles.</li> <li>High-quality injection molding impact resistant polypropylene outer shell for exceptional durability.</li> <li>High-quality insulation for optimal ice retention.</li> <li>Thicker insulation on bottom to isolate vehicle heat.</li> <li>11.4 US gal (43 L) capacity.</li> <li>Locks in place with only a quarter turn.</li> <li>Rigid handles make transportation easy.</li> <li>Horizontal locking handles allow installation of LinQ Lite accessories.</li> </ul>	<ul> <li>Inside install</li> <li>Drain</li> <li>New e excell</li> <li>Can c</li> <li>Keeps</li> <li>Weigh</li> <li>Exterior</li> <li>Interior</li> </ul>	asket included to protect items. a the Sea-Doo Switch the cooler can be led length or width wise to fit your needs. plug at the bottom to evacuate water. argonomic and secure latch system offers ent sealing. ontain sixty 355 ml cans. is ice cold for six days. as 11 kg empty. ior dimensions: 29" L x 17" W x 14" H or dimensions: 231/2" L x 13" W x 9" H ole to lock the cooler with a padlock.
NEW Quick-Attach 18 US Gal (68 L) Cooler	All Switch models		295101304
C.F.F	<ul> <li>18 US Gal (68 L) capacity.</li> <li>Using Switch quick-attach tile for fast, easy, secure storage.</li> <li>High quality injection molding impact resistant polypropylene outer shell for exceptional durability.</li> <li>High quality insulation for optimal ice retention.</li> <li>Rigid handles make transportation easy.</li> </ul>	Lite a Drain New e excell Possik Ready	ontal locking handles allows installation of Lin ccessories. plugs at the bottom to evacuate water. ergonomic and secure latch system offers ent sealing. oility to lock the cooler with a padlock. v to connect a livewell conversion kit (requires 1344 and 295101305).
NEW Livewell Conversion Kit for Switch	All Switch models (except Switch Compact and Switch Sport Compact)		295101305
	<ul> <li>Converts your Switch to turn the Quick-Attach 18 US Gal (68 L) Cooler into a livewell.</li> <li>Integrated pump constantly feeds fresh water into the reservoir keeping your bait alive all day.</li> </ul>		
NEW Livewell Conversion Kit for Quick-Attach 18 US Gal (68 L) Cooler	All Switch models (except Switch Compact and Switch Sport Compact)		295101344
	Converts your Quick-Attach 18 US Gal (68 L) cooler into a livewell.		1

LinQ Lite Cup Holder	All Switch models		715009406
	<ul> <li>Keep your beverage within reach no matter where you're sitting on your Switch.</li> <li>Flexible fins adjust to various beverage container sizes to hold most securely.</li> <li>No permanent installation point means you're free to move it almost anywhere.</li> <li>Toolless placement, easy to move from place to place.</li> </ul>	on the the Se • Install for Ra • Install LinQ L	e installed in the designated mounting points Adjustable Table, on the vehicle railing and or eat Corner Backrest. ation on the railing requires LinQ Lite Holder il (295101276). ation on the Seat Corner Backrest requires .ite Holder for Corner Backrest (295101044) not standard on the vehicle.
LinQ Lite Stemware Holder	All Switch models		295101079
	<ul> <li>Keep your beverage upright and within reach, no matter where you're sitting on your Switch.</li> <li>Funnel-shaped cup holders secure various beverage container sizes with a stem.</li> <li>No permanent installation means you and your beverage are free to roam.</li> <li>Can be installed in the designated mounting points on the Adjustable Table, on the vehicle railing and on the Seat Corner Backrest.</li> </ul>	for Ra • Install LinQ L	ation on the railing requires LinQ Lite Holder il (295101276). ation on the Seat Corner Backrest requires .ite Holder for Corner Backrest (295101044) not standard on the vehicle. n pairs.
NEW Driver Seat Storage	All Switch models		295101193
	<ul> <li>LinQ Nano system ready.</li> <li>Additional storage on the back of the driver seat.</li> </ul>	Lite M • Same	small items like wallet, cellphone, cap and LinQ Iultipurpose Bag (295101154). fabric as Quick-Attach Switch Seats 00982), marine-grade vinyl.
LinQ Lite 2.6 US Gal (10 L) Console Bag	All Switch models		295100985
ration of the second se	<ul> <li>Compact splash-proof bag keeps contents safe and dry.</li> <li>Conveniently out of the way when stored on the front of the console, on the Seat Corner Backrest and on the railing.</li> <li>Bright yellow inner liner with removable divider makes items easy to organize and to find quickly.</li> <li>Mesh pocket keeps smaller items easily accessible.</li> <li>Integrated vehicle key holder provides convenient storage for truck keys when on the water.</li> </ul>	<ul> <li>Ad 2.6 US gal (10 L) capacity.</li> <li>Installation on the console requires LinQ Lite N Holder (295100977).</li> <li>Installation on the Seat Corner Backrest requir LinQ Lite Holder for Corner Backrest (2951010 when not standard on the vehicle.</li> <li>Installation on the vehicle railing requires LinQ Holder for Rail (295101276).</li> </ul>	
LinQ Lite 7.8 US Gal (30 L) Canvas Bag	All Switch models		295100986
	<ul> <li>Weatherproof 7.8 US gal (30 L) storage capacity.</li> <li>Smartly secures on perimeter railing and on the Seat Corner Backrest to maximize floor space.</li> <li>Toolless installation in seconds with LinQ Lite clip-in system.</li> <li>Easily place or remove bag in storage location with a push or a pull.</li> <li>Features zippered and magnetic top closure for quick access if needed.</li> </ul>	regist docum • Extern • Requir install • Install LinQ L when	ated compartment for storing boat ration, license and other important nents, plus dedicated D.E.S.S.™ key holder. nal side pocket for easy access to small items. res LinQ Lite Holder for Rail (295101276) for ation on the railing. ation on the Seat Corner Backrest requires Lite Holder for Corner Backrest (295101044) not standard on the vehicle. nsions: 13" L x 9" W x 22" H.
LinQ Lite 8.5 US Gal (32 L) Ventilated Bag	All Switch models		295101089
	<ul> <li>8.5 US gal (32 L) of storage capacity.</li> <li>Maximizes floor space by conveniently storing anywhere along perimeter railing or seat corner backrest.</li> <li>Toolless installation with a push or a pull thanks to LinQ Lite clip-in system.</li> <li>Magnetic top closure enables quick access for</li> </ul>	<ul> <li>transp</li> <li>Perfection</li> <li>garba</li> <li>Requiring</li> <li>Requiring</li> </ul>	less a shoulder strap to facilitate portation. It to store wet towels and PFDs or even a ge bag. res LinQ Lite Holder for Rail (295101276) for ation on the railing. ation on the Seat Corner Backrest requires

- Magnetic top closure enables quick access for frequent items, plus two water bottle side pockets.
  Retractable net can be kept closed when not in use.
  Installation on the Seat Corner Backrest requires LinQ Lite Holder for Corner Backrest (295101044) when not standard on the vehicle.
  - Dimensions: 13" L x 9" W x 22" H.

LinQ 10.6 US Gal (40 L) Roll-Top Bag	All Switch models	715008110
Line	<ul> <li>Fully waterproof roll-top design secures gear tightly.</li> <li>10.6 US gal (40 L) of adjustable capacity.</li> <li>Heavy-duty rigid plastic base.</li> <li>Foam-lined bottom for additional protection.</li> </ul>	<ul> <li>Integrated handle for easy transportation on/off the vehicle.</li> <li>Equipped with Marinized LinQ Hardware Kit.</li> <li>Dimensions: 14" L x 19" W x adjustable H.</li> </ul>
.inQ 2.6 US Gal (10 L) Modular Cargo Box	All Switch models	715005494
	<ul> <li>2.6 US gal (10 L) of hard-sided modular cargo capacity.</li> <li>Heavy-duty construction with weather-resistant sealed lid.</li> <li>Dimensions: 19" L x 121/2" W x 5" H.</li> </ul>	<ul> <li>Stackable with an additional LinQ Modular Box (715005494, 715007112) or Roll-Top Bag for expanded storage.</li> <li>Requires LinQ Base Installation Kit (295101009) to stack boxes or bag.</li> <li>Capable of mounting in multiple LinQ attachment locations for added convenience.</li> </ul>
Thermal Insert for LinQ 2.6	US Gal (10 L) Modular Cargo Box	219401110
	<ul> <li>Insulated liner.</li> <li>Fits very well in the LinQ 2.6 US gal (10 L) Modular Cargo Box.</li> <li>Can contain seven 355 ml cans.</li> <li>Keeps ice cold for one day.</li> <li>Interior dimensions: 9" L x 17" W x 2½" H.</li> </ul>	
.inQ 5 US Gal (20 L) Modular Cargo Box	All Switch models	715007112
	<ul> <li>5.2 US gal (20 L) of hard-sided modular storage capacity.</li> <li>Heavy-duty construction with weather-resistant sealed lid.</li> </ul>	<ul> <li>Additional LinQ Modular Box (715005494) can be stacked on top for the ideal storage solution.</li> <li>Requires LinQ Base Installation Kit (295101009) to stack a LinQ 2.6 US Gal (10 L) Modular Cargo Box.</li> <li>Capable of mounting in multiple LinQ attachment locations for added convenience.</li> </ul>
.inQ 7.8 US Gal (30 L) Modular Cargo Box	All Switch models	715006830
	<ul> <li>7.8 US gal (30 L) of hard-sided modular storage capacity.</li> <li>Heavy-duty construction with weather-resistant sealed lid.</li> <li>Cannot be installed on LinQ Vertical Support (295100931).</li> </ul>	
LinQ 3.8 US Gal (14.5 L) Stackable Fuel Caddy	All Switch models	295100950
Correction of the second secon	<ul> <li>Quick, easy and secure with the LinQ accessory system.</li> <li>Spill-free spout designed for easy pouring.</li> <li>3.8 US gal (14.5 L) capacity.</li> <li>Allows for added storage by stacking LinQ 10.6 US Gal (40 L) Roll-Top Bag (715008110).</li> </ul>	<ul> <li>Marinized for saltwater use.</li> <li>Dimensions: 13" L x 19" W x 9" H.</li> <li>Note: Fuel caddies cannot be stacked. Stacking LinQ Roll-Top Bag requires LinQ Base Installation Kit (295101009).</li> </ul>
LinQ Base Installation Kit	Fits LinQ Stackable Fuel Caddy	295101009
	• LinQ Base Kit allows select Sea-Doo LinQ accessories to be stacked on top of the LinQ Stackable Fuel Caddy (295100950).	<ul> <li>Includes 2 LinQ bases and marinized hardware for quick installation.</li> </ul>

LinQ 5 US Gal (20 L) Fuel Caddy	All Switch models		715007822
	<ul> <li>Quick, easy and secure LinQ system installation.</li> <li>Spill-free spout for easy use.</li> <li>5 US gal (20 L) capacity.</li> </ul>		s new Flame Mitigation Device (FMD) standard. nsions: 12" L x 19" W x 12" H.
LinQ Vertical Support	All Switch models		295100931
<b>P</b>	<ul> <li>storage space with integrated LinQ accessories.</li> <li>Maximizes storage space without using up valuable floor space.</li> </ul>	chang • Expan and ac	tile modular design allows you to quickly le mounting locations as desired. Ids storage allowing for secure cargo capacity dded ease of use. Iss installation.
Modular Step	All Switch models		295101197
	• Same size and construction as a seat base.	<ul> <li>Offers</li> <li>Can be</li> </ul>	lip top surface. s additional storage underneath. e installed on Quick-Attach Modular Step Base D1340).
Quick-Attach Modular Step Base			
	<ul> <li>Compatible with Modular Step (295101197)</li> <li>Compatible with Seat Side Panels.</li> </ul>		
Quick-Attach Modular Plate	All Switch models		295100775
	any and any have deliver the LinO Merchalen Tile and a	latchir • Comp	installs and removes in seconds with Switch ng system from the Switch quick-attach tile. natible with the Sun Pad Backrest. nsions: 19" x 18".
Cargo Tile	All Switch models		295100989
	<ul> <li>Instantly adds another LinQ accessory attachment point to your Switch.</li> <li>Allows for secure installation of LinQ accessories to eliminate loose items moving around on deck.</li> <li>Multiple installation locations, so you decide where your accessories are best stowed.</li> </ul>	surfac	nstallation replaces regular Switch quick-
LinQ Lite Multi Holder	All Switch models		295100977
	<ul> <li>in front of Switch console.</li> <li>Capable of mounting on any flat surface such as garage walls for easy accessory storage.</li> </ul>	storag • Holds • Finish	L Lite mounting points allow for versatile ge/hanging options. up to three LinQ Lite Cup holders. ed and robust style. les necessary installation hardware.

LinQ Lite Action Camera Holder	All Switch models		295101139
	<ul> <li>LinQ Lite attachment system for cameras.</li> <li>Provides great vantage points to capture photos and videos.</li> <li>Designed to hold devices securely.</li> </ul>	<ul> <li>Offerstaking</li> <li>Require</li> </ul>	asy attachment and removal. s 360-angle positioning for perfect filming and photos. res LinQ Lite Holder for Rail (295101276) for ation on the railing.
LinQ Lite Holder for Rail	All Switch models		295101276
	<ul> <li>Create a new mounting point for most LinQ Lite accessories on the Switch rail.</li> <li>Can be moved around the railing for added convenience and customization.</li> </ul>	belon water	and toolless installation.
LinQ Lite Single Holder			295101022
	<ul> <li>Allows installation of most LinQ Lite accessories on any flat surface outside Switch pontoon.</li> <li>Possible to install on other vehicles, wherever LinQ Lite accessories can be used.</li> </ul>		storage solution for when LinQ Lite sories are not in use.
LinQ Lite Holder for Corner Backrest	All Switch models		295101044
	<ul> <li>Conveniently install LinQ Lite accessories such as LinQ Lite Console Bag or LinQ Lite Cup Holders on Single Seat Corner Backrest.</li> <li>Holds up to two LinQ Lite Cup Holders or a single LinQ Lite Bag.</li> </ul>		n and strong finished look. les installation hardware.
Sea-Doo 3.7 US Gal (14 L) C	ooler Bag		295100965
	<ul> <li>3.7 US gal (14 L) of thermal insulated soft-sided storage.</li> <li>Waterproof sealed construction.</li> <li>Magnetic top opening for quick access and sure seal when closed.</li> <li>Robust outer material for durability with a modern look.</li> <li>Carry handles and removable straps for easy transportation to and from the water.</li> </ul>	<ul> <li>Stows storage</li> <li>Can control</li> <li>Keeps</li> <li>Exteri</li> </ul>	de identification pocket. a perfectly in the Single Seat underseat ge of all Switch models. ontain sixteen 355 ml cans. a ice cold for two days. ior dimensions: 13" L x 12!⁄4" W x 9" H. or dimensions: 11" L x 12" W x 7" H.
Dry Bag 2.6 US Gal (10 L)			269502121
	<ul> <li>Watertight bag.</li> <li>Puncture-resistant PVC coated polyester fiber material.</li> </ul>	• Reinfo	prced bottom.
Dry Bag 6.6 US Gal (25 L)			269001936
SEM200	<ul> <li>Watertight bag.</li> <li>Puncture-resistant PVC coated polyester fiber material.</li> <li>Reinforced bottom.</li> </ul>		les a shoulder strap. lenier resistant polyester with TPU coating.
Stainless Barrel Lock	All Switch models		295100936
	<ul> <li>Locking mechanism for glove box, engine access cover and under-deck storage compartment keeps stowed items safe and secure while you're on shore.</li> <li>Fully marinized stainless steel design is corrosion resistant for marine applications.</li> </ul>	ofmin	er-resistant security locks offer ultimate peace Id. ndividually, comes with one key.

## Fishing Accessories

NEW LinQ Lite Multipurpose Bag	All Switch models		295101154
LUNG	<ul> <li>Perfect add on to store and organize your fishing equipment or store other items like sunscreen, cellphone, sunglasses and more.</li> <li>Toolless installation in seconds with LinQ Lite clip-in system.</li> <li>Five external pockets for fast access to small necessities.</li> </ul>	<ul> <li>Fishin</li> <li>Dedic</li> <li>Smart</li> <li>Lite H</li> <li>Quick</li> <li>maxim</li> </ul>	res one zippered opening. Ig line leader dispenser included. Ig late leader dispenser included. Ig secures on perimeter railing, on LinQ Iolder for Corner Backrest (295101044) or Ic-Attach Fishing Pedestal Seat (295101306) to nize floor space. Insions: 16" L x 3.5" W x 10.5" H.
NEW Quick-Access Rod			
Storage	All Switch models		295101324
- <b>1</b>	<ul> <li>Convenient Fishing Rod Storage System fits to the rail near the console.</li> </ul>		oility to lock the system for added security leaving the boat.
F	Can store up to four fishing rods.	when	
NEW Rail Rod Holder with			
LinQ Lite	All Switch models		295101308
T	<ul> <li>Perfect to safely transport your fishing rods to your favorite fishing spots or for trolling.</li> <li>Features quick attachment system with release lever for easy installation onto / removal around the railing for added convenience and customization.</li> </ul>	specif the fis	y holds fishing rod using a molded rubber cap fically designed to quickly secure or remove shing rod using the reel arm. s installation of a single LinQ Lite accessory.
NEW Quick-Attach Fishing Pedestal Seat	All Switch models		295101306
	<ul> <li>Optimized for fishing.</li> <li>Can be moved around on the Quick-Attach Switch tiles.</li> <li>Allows installation of LinQ Lite accessories on each handles on the side of the seat.</li> <li>Designed for ease of movement and comfort.</li> </ul>	<ul> <li>Backr</li> <li>for fis</li> <li>Passe</li> </ul>	table height, 360 rotation. rest can be folded and used as a working table shing rod prep. anger should sit on it only when the boat is 5 mph or less.
Audio, Elec Fourth JL Audio System Table	Switch Cruise Limited • 10.25" Colour Touchscreen Display is pre- programmed to optimize sound quality. • Two High-performance 6.5" JL Audio speakers feature a long-throw woofer design and excellent power handling for amazing sound at speed, or lounging at rest. • The 10" JL Audio subwoofer with long-throw capability delivers tremendously rich bass	<ul> <li>Comp contro</li> <li>Built w integr holder</li> <li>Reliab</li> </ul>	295101214 lete audio-visual experience with Bluetooth olled RGB LED lighting. vithin Switch corner table for a seamless ration and provides multi-function with cup rs and USB ports. ole and durable marine-grade construction, mponents are resistant to corrosion and
	performance with complete clarity from compact, shallow-depth enclosure. • II Audio amplifier delivers very clean, high power		ion of High Capacity Battery Holder and ss Kit (295100966) highly recommended.

• JL Audio amplifier delivers very clean, high power output to drive speakers and subwoofer.

Two JL Audio System Tables		<b>、</b>	205401212
	<ul> <li>feature a long-throw woofer design and excellent power handling for amazing sound at speed, or lounging at rest.</li> <li>The 10" JL Audio subwoofer with long-throw capability delivers tremendously rich bass performance with complete clarity from compact, shallow-depth enclosure.</li> <li>Two JL Audio amplifiers deliver very clean, high power output to drive analyze and subwoofer</li> </ul>	Built v integr holder Reliab all cor eleme JL Auc JL hea Colou Additi	295101213 within Switch corner tables for a seamless ration and provides multi-function with cup rs and USB ports. We and durable marine-grade construction, mponents are resistant to corrosion and ints. dio Harness Adaptor (295101215) required for ad unit when boat is not equipped with 10.25" r Touchscreen Display. ion of High Capacity Battery Holder and ess Kit (295100966) highly recommended.
JL Audio Harness Adaptor	All Switch models (2024 and up, except Switch Cruise Limited)	)	295101215
	<ul> <li>Used when boat is not equipped with 10.25" Colour Touchscreen Display.</li> <li>The standard JL Audio head unit will control volume at stern, bow and sub independently.</li> </ul>	Comp setup	atible with both two table and four table s.
BRP Premium Audio System	All Switch models Two 6.5" speakers with 10" subwoofer, two amplifiers and one harness Two 6.5" speakers		295100967 295101013
	<ul> <li>amplifiers calibrated by JL Audio. Must order both SKUs (295100967 &amp; 295101013) for a complete kit.</li> <li>High-performance 6.5" JL Audio speakers feature a long-throw woofer design and excellent power handling for amazing sound at speed, or lounging at rest.</li> <li>The 10" JL Audio subwoofer with long-throw capability delivers tremendously rich bass performance with complete clarity from compact, shallow-depth enclosure.</li> </ul>	<ul> <li>Complete audio-visual experience with Bluetooth controlled RGB LED lighting.</li> <li>Built within Switch corner tables for a seamless integrationand provides multiple functions with cuholders and USB ports.</li> <li>Reliable and durable marine-grade construction, all components are resistant to corrosion and elements.</li> <li>Addition of High Capacity Battery Holder and Harness Kit (295100966) highly recommended.</li> <li>BRP Audio System (295101275) required for installation.</li> </ul>	
BRP Audio System	All Switch models (except Switch Cruise Limited 21')		295101275
	, .	Fully v	ole-mounted control pad for easy access. vatertight and corrosion resistant, built to cand harsh outdoor conditions and salt water.
10.25" Colour Touchscreen Protector	Vehicle equipped with 10.25 in. Colour Touchscreen Display		860202680
50 000	• 9 H hardness for tough protection. •	Maint	icratch, anti-glare and anti-fingerprint. ains 99.99% clarity. o clean.
NEW Garmin <sup>†</sup> ECHOMAP™ UHD2 72sv GPS	All Switch models (2024 and up)		295101242
	<ul> <li>GPS support included for installation.</li> <li>Transducer not included, provides GPS function only.</li> <li>Features a quick-release bail mount for quick installation and removal</li> </ul>	on you Use b Active smart Comm Requi	data and maps with select ECHOMAP devices ur network. uilt-in Wi-Fi® to pair with the free aCaptain™ app for access to OneChart™, notifications', Garmin Quickdraw™ nunity data and more. res Harness (278003684) if installed along other electrical accessories.

Fish Finder and Depth Finder Garmin† GT15M-IH Transducer	All Switch models		295100972
	<ul> <li>Garmin's GT15M-IH In-Hull Mid-band CHIRP Transducer provides accurate depth readings even at high speed.</li> <li>Ideal for watercraft where you want to install the transducer inside a fiberglass hull and not on the transom.</li> <li>It can be used with a hull dead rise angle between 0 and 25 degrees and is excellent for watercraft traveling at high speeds.</li> </ul>	vessel • The 8- featur (85-16	i installation, no need to drill through the ; no drag. -pin transducer with four plastic tanks es mid-band CHIRP traditional sonar 5 kHz) and has a power rating of 600 W. res Garmin† ECHOMAP™ GPS.
Depth Finder	All Switch models		295100872
	<ul> <li>Shows water depth below the hull.</li> <li>Simple plug-and-play installation.</li> <li>Integrates depth display into gauge menu.</li> </ul>	• Does install	not require Garmin ECHOMAP GPS screen for ation.
Front Docking Lights	All Switch models		295101083
	<ul> <li>Perfect low-light visibility for docking or loading at dusk.</li> <li>Low/high-beam intensity.</li> <li>Fixed bow-mounted installation.</li> </ul>	• Requi	ol switch installed on console. res Harness (278003684) if installed along ther electrical accessories.
NEW Rear Underwater Lights	All Switch models		295101327
	<ul> <li>Perfect visibility in low light conditions at dusk and in foggy conditions.</li> <li>The soft glow emits a pleasant atmosphere on your boat.</li> <li>Low/high-beam intensity.</li> </ul>	• Contr • Requi	underwater installation. ol switch installed on console. res additional Harness (278003684) if installed with other electrical accessories.
Heated Grips	All Switch models		295100812
	<ul> <li>Heated handlebar grips keep hands warm on cool rides.</li> <li>Five pre-set heat levels for optimal comfort.</li> <li>Replace existing grips with easy, slip-on design.</li> </ul>	<ul><li>Specia</li><li>Require</li></ul>	oo's renowned integrated palm rest design. ally designed for marine conditions. res Harness (278003684) if installed along ther electrical accessories.
NEW Battery Upgrade and Kill Switch kit	All Switch models (2023 and prior)		295101330
	<ul> <li>Increases audio listening time when stopped on the water and allows GPS and Fish Finder usage.</li> <li>Masterswitch upgrade ensures less battery drainage.</li> </ul>	storaç • Specif	prevent battery to die during long time ge. řic upgrade for 2022 and 2023 Switch models. not include 32 Ah battery.
NEW Double Group 27 Battery Conversion Kit	All Switch models (except Switch Fish)		295101350
	<ul> <li>Give you at least 4 hours of listening without engine running.</li> <li>Replaces original battery.</li> </ul>	harne • Does • Requi	not include actual Group 27 Battery. res Battery Upgrade & Kill Switch Kit 11330) for installation on 2022 and 2023

NEW Battery Charger/ Maintainer	All Switch models (except Switch Fish)	:	295101349
Prospective Prospective Market Mark	<ul> <li>Fully automatic 20 A double bank battery charger.</li> <li>Charges and maintains large batteries.</li> <li>Microprocessor controlled multi-stage charging for added precision, safety and battery life.</li> <li>Auto-voltage detection.</li> <li>Automatically detects 6 or 12 volts batteries.</li> <li>Cap and owner's manual.</li> </ul>	optimur • Reverse and cha • Meets t • Includes	ode monitoring automatically maintains n battery charge. e hook-up protection helps protect battery rger from damage. he highest industry standards for energy. s : 20 Amp double bank battery charger and manual.
High Capacity Battery Holder and Harness Kit	All Switch models (except Switch Fish)		295100966
<b>C</b> A	<ul> <li>Allows you to install a Group 27 AGM battery that will give you the extra juice you'll need to power auxiliary electrical components like a sound system or GPS.</li> <li>Includes all necessary wiring and battery holder.</li> <li>Required Group 27 AGM battery not included.</li> </ul>		
Ski and X Package Module	Switch, Switch Cruise (except Switch Cruise Limited 21')	:	295100857
	<ul> <li>One module that includes both Ski and X Package functions:</li> <li>Activates ski mode: Offers a choice of different preset acceleration curves for perfect launch every time when towing a skier or wakeboarder, plus steady tow speed.</li> <li>Activates X package functions on gauge. See X Package Module description to find out which X features it unlocks on your vehicle.</li> </ul>	• Simple   • Standar	iendly interface on gauge. olug-in connection. rd on Switch Sport models. s hardware necessary for installation.

#### **Flooring Accessories**

Sun Pads	All S
	• Pr wi • 25 • W
$\langle \rangle$	• Du an ar

All Switch	models

- Provides the perfect place for relaxing in the sun with friends.
  - 5 mm pad thickness offers seat-like comfort.
- $\cdot\,$  Water-resistant material will not absorb water.
- Durable, high-quality material is easy to maintain and resists fading, stains, mildew, as well as wear and tear.

 281300781
 Rectangle

 281300780
 Corner

 281300782
 Square

- Secured in place with plastic hooks, over-molded with polyurethane material for easy install and removal.
- Customizable configuration with the Switch tile system.
- Sold individually.

### Furniture & Seating

#### Adjustable Table



All Switch models		295100784
<ul> <li>Offers flexible comfort and convenience in a variety of adjustable heights and positions.</li> </ul>		ortion can also be used without pedestal when ed between two seats.
<ul> <li>Textured tabletop pattern adds grip to table surface to help items stay in place.</li> </ul>	and us	nQ Lite mounting points increase versatility sable space by allowing LinQ Lite cup holders
<ul> <li>Four cup holders to securely hold most sizes of beverages.</li> </ul>		mounted on the side of the table. Isions: 22" x 18".
<ul> <li>Easily installs with Switch locking mechanism in three locations: front or rear of the boat, or on the swim platform.</li> </ul>	• Maxim	al height: 29" retractable to: 20".

Quick-Attach Corner Table	All Switch models		295101052
	<ul> <li>Convenient corner table with two cup holders adds storage and versatility to overall floor plan.</li> </ul>		removable in seconds to add more open floor when desired.
	<ul> <li>Multiple layout configurations thanks to exclusive Switch latching system.</li> </ul>		o-clean surface and perfect match for I's modern look.
-			Railing Backrest must be removed for ation on Switch Sport models.
Quick-Attach Single Seat	All Switch models		295100982
	<ul> <li>Comfortable, versatile seat for one passenger.</li> <li>Capable of moving around the deck for a variety of</li> </ul>		e-grade vinyl is easy to clean and stands up to d weather.
	layouts. • Toolless installation and removal with the Switch		e installed on the Multi-surface Switch ar Deck (sold separately) for use outside you
	latching system. • Available handle adds security for bumpy rides.	• Seat C	Corner Backrest and Seat Side Panels can be (sold separately) for a more finished layout.
			295101047 Right
Seat Side Panel	Single Seat		295101046 Left
	<ul> <li>Closes the underseat storage space for a closed storage compartment.</li> </ul>		
	Seamless integration and easy installation.		
			295100970 Right
Seat Corner Backrest	Single Seat		295101045 Left
	<ul> <li>Create a corner seat or complete a longer bench for more seating.</li> <li>Padded lateral support provides optimal comfort.</li> <li>Available in both right- and left-handed orientation to fit your needs.</li> <li>Must be mounted to the side of a Switch Single Seat.</li> </ul>		es a LinQ Lite Holder for Corner Backrest 1044) that allows the installation of LinQ Lite ories.
inQ Lite Holder for			
Corner Backrest	All Switch models		295101044
	<ul> <li>Conveniently install LinQ Lite accessories such as LinQ Lite Console Bag or LinQ Lite Cup Holders on Single Seat Corner Backrest.</li> </ul>		and strong finished look. es installation hardware.
	<ul> <li>Holds up to two LinQ Lite Cup Holders or a single LinQ Lite Bag.</li> </ul>		
Driver Seat Bolster	Driver Seat		295101007
	<ul> <li>Flip-up bolster adds 7" to driver seat for a higher seating position.</li> </ul>		easy installation. ard on Switch Sport and Cruise models.
	<ul> <li>Perfect ergonomics for the captain over longer rides.</li> </ul>	Cland	
	<ul> <li>Marine-grade vinyl-coated polyester resists cracking, stains and mildew.</li> </ul>		
Soft Armrest with Cup Hold	er		269003781
Soft Armrest with Cup Hold	<ul> <li>Adds comfort plus a convenient cup holder for your beverage.</li> </ul>		269003781

- Ideal height for arm support while lying on the Sport Lounge.
- Easy installation.

### Watersport Accessories

Wakeboard Holder	All Switch models		295100932
j.	<ul> <li>Easy, safe onboard storage for your wakeboard.</li> <li>Rail-mounted installation saves valuable floor space.</li> <li>Robust quick-install system can be installed in a variety of locations for ultimate convenience.</li> <li>Soft rubberized cushion protects board edge while underway.</li> </ul>	styles	table strap accommodates most sizes and of wakeboards and wakeskates. ndividually, each rack holds one wakeboard.
Waka and Ski Dylan			205100071

Wake and Ski Pylon	All Switch models	295100971
	<ul> <li>High-rise tow pylon for the perfect ski or board pull.</li> <li>Raises tow point by 23<sup>5</sup>/<sub>8</sub>" (60 cm) to keep rope out of the water and provide optimal pull angle.</li> </ul>	
The way of	<ul> <li>Easy install and removal.</li> </ul>	
	<ul> <li>Profiled tube made of extruded high-strength aluminum.</li> </ul>	

Rearview Mirror	Switch models with Bimini Top Switch models without Bimini Top		295100934 295100777
77	<ul> <li>Ideal solution for rearview sight while towing.</li> <li>Adjustable height and angle for the perfect view.</li> <li>Wide angle mirror reduces blind spots.</li> <li>Folds up when not in use.</li> </ul>	<ul> <li>Secur</li> <li>Dimer</li> </ul>	quality mirror for an undistorted view. ely clamps to the Bimini Top structure. nsions: 4.4" x 9". lard on Switch Sport models.

Shock Tube		295100662
ADD.	<ul> <li>Protects passengers from ski rope kick-back and keeps it away from impellers.</li> </ul>	
SEADAD	• Durable nylon covered closed-cell foam.	
Quick Attach Inflatable Holder	Switch Cruise and Sport 18', Switch Cruise and Sport 21', Switch Cruise Limited 21'	295101050
	<ul> <li>Gives you a secure place to stash your tube without having to deflate it first.</li> </ul>	
	<ul> <li>Positioned outside of the boat, it stays out of the way while not in use.</li> </ul>	
	<ul> <li>Adjustable straps accommodate most sizes and shapes of inflatables.</li> </ul>	

### Handebar Comfort 🖇

NEW Quick Adjust Handlebar

#### All Switch models

295



 Move your steering up and down with this Quick Adjust Handlebar for added comfort. 295101196

# Docking & Anchoring



LinQ Lite Fender Kit	All Switch models		295101277	
11	<ul> <li>Optimal protection for watercraft while docking.</li> <li>Full adjustable height to fit any dock.</li> <li>High quality, marine grade vinyl construction withstands dock impacts, resists sun fading and cracking.</li> <li>Easy to inflate to maintain proper air pressure.</li> </ul>	<ul> <li>vertic</li> <li>Fast, e</li> <li>Incluc</li> <li>Holde</li> <li>Dimention</li> </ul>	ie LinQ stowage when not in use, stores cally on rail out of the way. easy LinQ installation. des two LinQ Lite Fenders, two LinQ Lite er for Rail and ropes. nsions: 20" length, 7" diameter. ir: Grey.	
Speed Tie	All Switch models		295100778	
SEN.000	<ul> <li>The ultimate mooring line management system that frees up storage and floor space.</li> <li>Convenient, easy-access secure docking solution, fully integrated rope management system.</li> <li><sup>3</sup>/<sub>a</sub>" (10 mm) double braided rope, 20' (6 m) at front and 20' (6 m) at rear.</li> </ul>		Is at pontoon cleats. four speed ties per pontoon. One kit each n pairs.	
Front Docking Lights	All Switch models		295101083	
	<ul> <li>Perfect low-light visibility for docking or loading at dusk.</li> <li>Low/high-beam intensity.</li> <li>Fixed bow-mounted installation.</li> <li>Control switch installed on console.</li> <li>Requires Harness (278003684) if installed along with other electrical accessories.</li> </ul>			
NEW Rear Underwater Lights	All Switch models		295101327	
	<ul> <li>Perfect visibility in low light conditions at dusk and in foggy conditions.</li> <li>The soft glow emits a pleasant atmosphere on your boat.</li> <li>Low/high-beam intensity.</li> </ul>	<ul><li>Contr</li><li>Requi</li></ul>	underwater installation. rol switch installed on console. ires additional Harness (278003684) if installed with other electrical accessories.	
Anchor Kit			295100821	
	<ul> <li>Optimal anchoring solution for Switch pontoon for mooring in mud, sand, gravel and rock bottoms.</li> <li>Easily stows in dedicated Integrated Anchor Storage.</li> <li>Specifically designed for perfect integration and optimal performance for the Switch weight in several anchoring conditions.</li> </ul>	<ul> <li>Rust-resistant vinyl-coated anchor and chain.</li> <li>Kit includes: Anchor (8 lb), 3/8" x 100' marine-grade black nylon rope with two stainless steel shackles and 1/4"x 4' high-quality PVC coated chain.</li> </ul>		
Mooring Rope			295100825	
	<ul> <li>Shock cushioned nylon rope ideal for mooring your Switch.</li> <li>25-foot length.</li> <li>Highly durable, high strength.</li> </ul>		·	

Paddle			295101192 Black	
	<ul> <li>Lightweight retractable paddle.</li> <li>Versatile T-handle provides grip and doubles as a docking hook.</li> <li>Floats for added peace of mind.</li> </ul>	Easily disassembled for quick stowage – storage     storage		
Whistle			295500554	
10	<ul> <li>Pealess whistle.</li> <li>Produces an extremely loud, high, penetrating sound that can be heard over long distances.</li> <li>Unaffected by water; just clear with one quick blow.</li> </ul>			
Safety Equipment Kit			295100330	
	<ul> <li>This kit includes all the essentials for your watercraft.</li> <li>50' (15 m) of buoyant heaving line, bailer, whistle and watertight flashlight.</li> </ul>			
RF Programmable			278003400 Yellow 278003401 Green	
D.E.S.S.™ Key	All Switch models		(Learning Key)	
	<ul> <li>Digitally Encoded Security System (D.E.S.S.) key's ball-and-socket design provides riders with easy and quick starts every time.</li> <li>Anti-theft technology: the key communicates with the vehicle wirelessly, so the vehicle starts only when the key code matches the vehicle, for ultimate peace of mind.</li> </ul>	<ul> <li>The RF Programmable D.E.S.S. Key can also be programmed to limit the speed of the boat, end first time users and less experienced operators learn how to operate it while gaining the neces confidence and control.</li> <li>Colour options facilitate the differentiation bet the programmed keys.</li> <li>Can be used as replacement key or second key.</li> </ul>		
Key Bracelet	RF Programmable D.E.S.S.™ Key		278004088	
SEN-200	<ul> <li>Bracelet only.</li> <li>RF Programmable D.E.S.S<sup>™</sup> Key sold seperately.</li> </ul>			
Registration Kit	All Switch models		295100631	
신 55189 제(ABCD) 제(ABCD) 제(ABCD)	<ul> <li>High-quality UV-resistant registration kit.</li> <li>Easy to install without deformation, with a glue that will adhere to all surfaces.</li> <li>Meets mandatory regulations for height, size and international laws.</li> </ul>			

Console Cover	All Switch models		295101195
	<ul> <li>Weather-resistant cover protects your console during storage and transportation.</li> <li>Made of heavy-duty UV-resistant solution-dyed polyester canvas.</li> <li>Soft inner lining prevents panel abrasion.</li> </ul>	<ul> <li>Zippe conso</li> <li>Perfe</li> </ul>	v fabric indicates handlebar position. red openings allow easy access to the le's small storage space. ct fit for your console, with or without installed in GPS.

	All seats without armrest	295101250 · without armrests
Captain Seat Cover	All seats with armrest	<b>295101194</b> • with armrests
	<ul> <li>Weather-resistant cover protects your driver seat during storage and transportation.</li> </ul>	
	<ul> <li>Made of heavy-duty UV-resistant solution-dyed polyester canvas with two vents.</li> </ul>	
	<ul> <li>A logo indicates backrest top position for ease of installation.</li> </ul>	



Mooring and Trailering Cover	Switch Cruise 21'		295100964	
	<ul> <li>Heavy-duty, UV-resistant polyester canvas mooring cover keeps Switch interior dry and protected.</li> </ul>		• Air vents at the front and rear allow increased air circulation.	
	<ul> <li>Innovative clip system makes for easy, fast installation, and allows LinQ Lite accessories to remain attached to the rails while cover is in use.</li> </ul>	<ul> <li>Compatible with Switch bimini tops.</li> <li>Includes everything needed for immediate use</li> </ul>		
	<ul> <li>Interior pole system keeps cover elevated and prevents water pooling on the cover.</li> </ul>			



1-				
Front Trailering Cover	All Switch models		295100782	
	<ul> <li>Protects front hull and panels from dirt, insects and other debris while trailering.</li> </ul>	d • Provides full watercraft coverage when paired with Switch Mooring Cover while trailering.		
	<ul> <li>Simple installation by attaching to trailer and Switch mooring cleats.</li> </ul>	• Polyurethane coating makes cleaning fast and ea		

